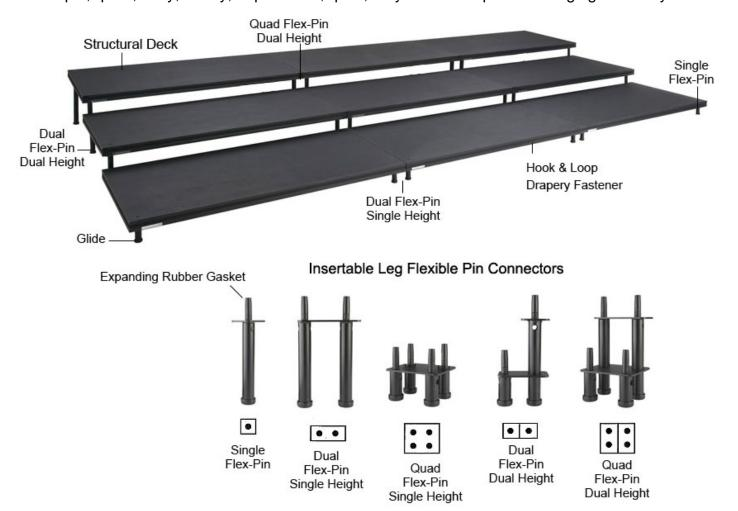
SICO[®] Flex-Pin Insertable Leg Connector Stage & Riser System

A simple, quick, easy, sturdy, dependable, quite, very affordable portable staging & riser system.





Features, Advantages & Benefits

Structural Deck (SICO® Venue Maker Deck) – Constructed with a honey-comb core sandwiched between 3/8" thick plyboards. Deck is light-weight, very strong and quiet, with strength to support 125lbs. per square foot (610 kg. per square meter), which meets or exceeds most building requirements.

- Deck Surfaces Available in 3'x8' and 4'x8' sections with your choice of a carpet, Tuff-Deck or reversible carpet/Tuff-deck surface.
- **Hook & Loop Drapery Fasteners** Continuous hook fastener banding placed around the perimeter edges of decking allows for quick and easy attachment of skirting without any clips or pins.
- Pie-Shaped Decks Used with curved stage configurations. Available upon special request.

Economical – A practical value priced system for low height stages (6"-24") that is easy to use, quick to install and has a very long service-life.

An economical and complementary support option for arena/gymnasium end court & side court seating risers. using new or existing decks from other SICO® (Roll N Set, or Fold N Set) performance stages.

Storage – Simplicity of design allows for storage of very few components. Decks store compactly on mobile stage caddies for easy transportation. Minimal storage requirements for the supports.

Serial Numbers – Attached to frame for easy identification.

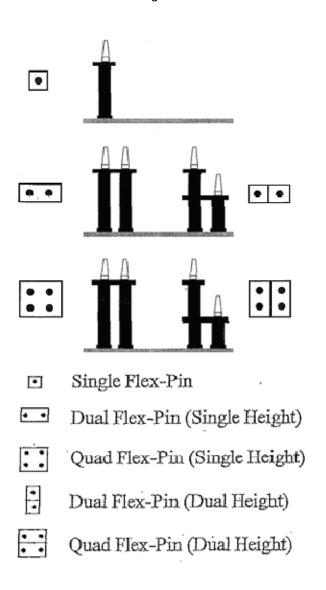
Stage Accessories – SICO[®] provides all necessary accessories to complete your professional stage setup. Refer to our literature containing our complete line of stage accessories.

Warranty – Protected by a 3-Year Warranty against manufacturer's defects. Lifetime Warranty on welds. Flexible Leg Pin Connectors - Connect deck securely to frame legs.

Expanding Rubber Gasket (A SICO® Exclusive) - Designed to expand as the decks are installed for ease of set-up. A rubber bushing located at the base of each flex pin expands to secure the deck tightly to the frame support. This feature reduces noise and bounce while increasing the overall stability of the system.




Interchangeable Heights - Stage height is easily changed by replacing a connector leg with one of a different height. Leg height choices available in 6" or 8" increments. Max height 24".



Specifications

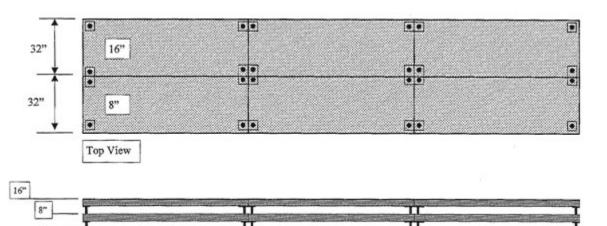
Model No.	Description	Weight
Insert Leg Assemblies For Venue Maker Decks		
3620-1??B?S1	Single Flex-pin Insert Leg Connectors (6" - 24") (cm)	3.5 lbs. (1.6 kg.)
3620-2??B?S1	Dual Flex-pin, Single/Dual Height Insert Leg Connectors (6" - 24") (cm)	7.5 lbs. (3.4 kg.)
3620-4??B?S1	Quad Flex-pin, Single/Dual Heights Insert Leg Connectors (6" - 24") (cm)	15.5 lbs. (7 kg.)
Structural Bridge Deck Units		
SPD24???401S	3'x8' (91cm x 244cm) Deck Unit	100 lbs. (45.4 kg.)
SPD24???401	4'x8' (122cm x 244cm) Deck Unit	135 lbs. (61.29 kg.)

Personalization Options



SICO Seating Riser System Reversible Decks with Insert-able Leg Assemblies:

(Single, Dual & Quad)
Generic Set-Up, not to Scale



Single Flex-Pin

Front View

- Dual Flex-Pin (Single Height) Dual Flex-Pin (Dual Height)
- Quad Flex-Pin (Single Height) Quad Flex-Pin (Dual Height)

