# MultiApp IIS Table



Designed to Fit. Built to Last.



24" x 48" (61×122cm): Silver Oak Ply (8203) Red Armor-Edge® Black Leg Finish



The MultiApp IIS table combines functionality, versatility and style. The table is designed for dual-sided seating and provides a collaborative, social area for gathering. One person can easily set up or reconfigure any space effortlessly. Storage is optimized as units nest together, requiring less space.







#### Dual-Sided Functionality

Sit or stand around both sides of the table to maximize communication.

Obstruction free frame & leg design allows for leg room on either side.

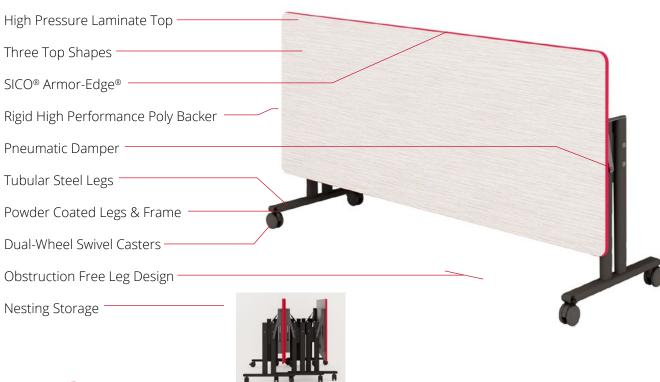
#### Customizable

Choose from a wide range of table top shapes, laminates, Armor-Edge® colors and powder coat colors. Make this table pop within your space.

#### Nesting Storage

Once the top is flipped up, the legs easily nest within each other to save big on storage space while also displaying your own logo or laminate.

## MultiApp IIS Table Features





#### Table Top

MDF Core Table Top: Made with extremely durable 3/4" (19mm) MDF manufactured using 100% fresh pine fiber. Stronger than plywood or particleboard and resists warping.

Three Top Shapes: Rectangle, Lightning and Flow top shapes are available for all table sizes. Increase interest and communication by mixing and matching.

#### **High-Pressure Laminate:**

Tough .040" (1mm) thickness high-pressure laminate for added durability and long-term wear. Nearly 200 standard colors and patterns are available to fit any decor.

Rigid High Performance Poly Backer: Far superior to all types of paper backers. Backer is applied to the underside of the table tops for moisture control, stain resistance and easy cleanup, including gum removal.

SICO® Armor-Edge®: The most durable edge available. Provides an incredibly tough edge to take hard everyday use without damage. Hermetically seals the tabletop for sanitary purposes and prevents moisture from entering table top core. Now available in 12 standard colors.

**Tamper Proof Expansion Rivets:** Fastens tabletop firmly to the frame.

**Tamper Resistant Lock:** Used for locking the table into a fixed use position. Secured by tamper proof Allen wrench/hex screw system.

#### **Unit-To-Unit Connectors:**

Optional easy to operate unit-tounit connectors connect multiple tables securely together.

### **FEATURES & BENEFITS**

#### Leg System

Obstruction Free Frame & Leg Design: No leg obstructions under table. Understructure allows for comfortable leg-room seating on both sides of the table.

#### Aircraft Lock-Nuts:

Tamper-resistant lock-nuts are used at all pivot points and won't loosen over time

**Powder Coat Finish:** Finished for superior durability, colorful appearance, and ease of cleaning. Available in three standard colors.

**Pneumatic Damper:** Makes folding the tabletop quick, quiet and easy.

**Auto-Stop Top:** Easy folding top stays folded out during use.



# Transport & Storage

Caster: 3" (7.6cm) dual wheel swivel casters. One person can easily roll and maneuver tables into service or storage.
Two rugged locking casters stabilize table.

**Compact Storage:** Tables fold & tightly nest together to roll and store in a tight footprint.

#### Limited Lifetime Warranty

Limited Lifetime Warranty on table system. Visit **www.sicoinc.com** for warranty details.

**Serial Number:** Tables are permanently marked for easy identification.

#### Space Design

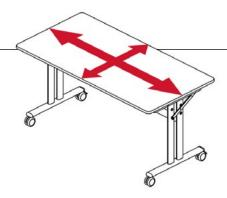
Take advantage of our FREE space design service to determine the optimal layout and number of products for your space.



## **OPTIONS**

## Choose Size & Shape

Choose from multiple sizes to accommodate any type of function. Communicate naturally utilizing the perfect size table. Rectangle, Lightning and Flow shape tops are available in all sizes. Mix and match to add excitement to the experience.



### Choose Top Laminate

Choose from nearly 200 standard high pressure laminates for a custom look. Visit **www.sicoinc.com** for a complete list of standard options that are sure to complement your space.



## Choose Armor-Edge® Color

The most durable edge available now comes in a wide variety of colors. Customize the look of your space and choose colors to match or accent table top laminates.



### Choose Leg Color

Table leg color options include black, copper and silver powder coat. All colors are highly durable powder coat with a slightly textured finish.




# THINK **BIG**!

Rectangle Lightning Flow

# Choose from almost 200 standard laminates





All Colors are Representative Only



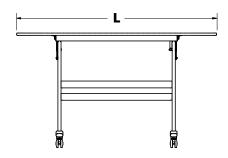
# **SPECIFICATIONS**

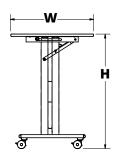
# Ordering Information

Description	Seating Capacity	Weight
4' Top Length	4 Seated	Rectangle- 69 lbs./31kg Lightning- 72.5 lbs./33kg Flow- 72.5 lbs./33kg
5' Top Length	4 Seated	Rectangle- 80 lbs./36kg Lightning- 84.5 lbs./38kg Flow- 84.5 lbs./38kg
6' Top Length	6 Seated	Rectangle- 103 lbs./47kg Lightning- 108 lbs./49kg Flow- 108 lbs./49kg
8' Top Length	8 Seated	Rectangle- 107 lbs./49kg Lightning- 113.5 lbs./52kg Flow- 113.5 lbs./52kg
4' Top Length - Wide	4 Seated	Rectangle, Lightning & Flow- 79 lbs./36kg
5' Top Length - Wide	4 Seated	Rectangle, Lightning & Flow- 93 lbs./42kg
6' Top Length - Wide	6 Seated	Rectangle, Lightning & Flow- 117 lbs./53kg
8' Top Length - Wide	8 Seated	Rectangle, Lightning & Flow- 127 lbs./58kg

### *In Use Dimensions*

Description	Length (L)	Width (W)	Height (H)
4' Top Length	48" (122cm)		
5' Top Length	60" (152cm)	Rectangle- 24" (61cm)	
6' Top Length	72" (183cm)	Lightning- 30" (76cm) Flow- 29" (74cm)	
8' Top Length	96" (244cm)	110W 25 (7 1Cm)	20// (7.4 cm)
4' Top Length - Wide	48" (122cm)		29" (74cm)
5' Top Length - Wide	60" (152cm)	Rectangle- 30" (76cm)	
6' Top Length - Wide	72" (183cm)	Lightning- 32" (81cm) Flow- 31" (78cm)	
8' Top Length - Wide	96" (244cm)		

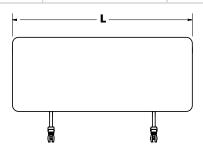


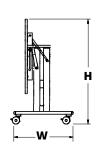




# Storage Dimensions

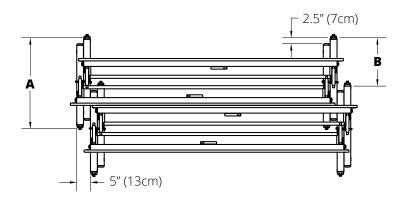
Description	Length (L)	Width (W)	Height (H)	
4' Top Length	48" (122cm)	Rectangle- 24" (61cm)	Rectangle- 37" (94cm) Lightning- 40" (102cm) Flow- 39.5" (100cm)	
5' Top Length	60" (152cm)			
6' Top Length	72" (183cm)	Lightning- 30" (76cm) Flow- 29" (74cm)		
8' Top Length	96" (244cm)	110W 25 (7 ICITI)	110W 33.3 (100cm)	
4' Top Length - Wide	48" (122cm)		Rectangle- 40" (102cm) Lightning- 41" (104cm) Flow- 40.5" (103cm)	
5' Top Length - Wide	60" (152cm)	Rectangle- 30" (76cm) Lightning- 32" (81cm) Flow- 31" (78cm)		
6' Top Length - Wide	72" (183cm)			
8' Top Length - Wide	96" (244cm)	710W 31 (70cm)		

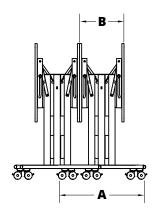




## Storage Configuration (Rectangle, Lightning and Flow Top Shapes)

Description	A First Pair of Two Tables	<b>B</b> Every Pair There After	
4' Top Length	26.5" (68cm)	17" (44cm)	
5' Top Length	26.5" (68cm)	17" (44cm)	
6' Top Length	26.5" (68cm)	17" (44cm)	
8' Top Length	26.5" (68cm)	17" (44cm)	
4' Top Length - 30" Width	32" (82cm)	18" (46cm)	
5' Top Length - 30" Width	32" (82cm)	18" (46cm)	
6' Top Length - 30" Width	32" (82cm)	18" (46cm)	
8' Top Length - 30" Width	32" (82cm)	18" (46cm)	








### WANT TO FIND OUT MORE?

Visit www.sicoinc.com to see more of our wide variety of innovative products.





SICO Incorporated -Global Headquarters SICO America Inc. Tel: 1 800 328 6138 Email: sales@sicoinc.com

SICO Japan Inc. Tel: +81(3) 3288 0145 Email: info@sico-japan.com

#### **SICO Asia PTE LTD**

Tel: (65) 6500 0800 Email: sales@sicoasia.com

#### SICO Middle East DMCC

Tel: (971) 4 422 8259 Email: sales@sico-me.com

#### **SICO Europe Limited**

Tel: +44(0) 1303 234 000 Email: sales@sico-europe.com

#### **SICO South Pacific Limited**

Tel: +61(2) 4336 1333 Email: sales@sicosp.com.au